



# Where can studying Drama take you?

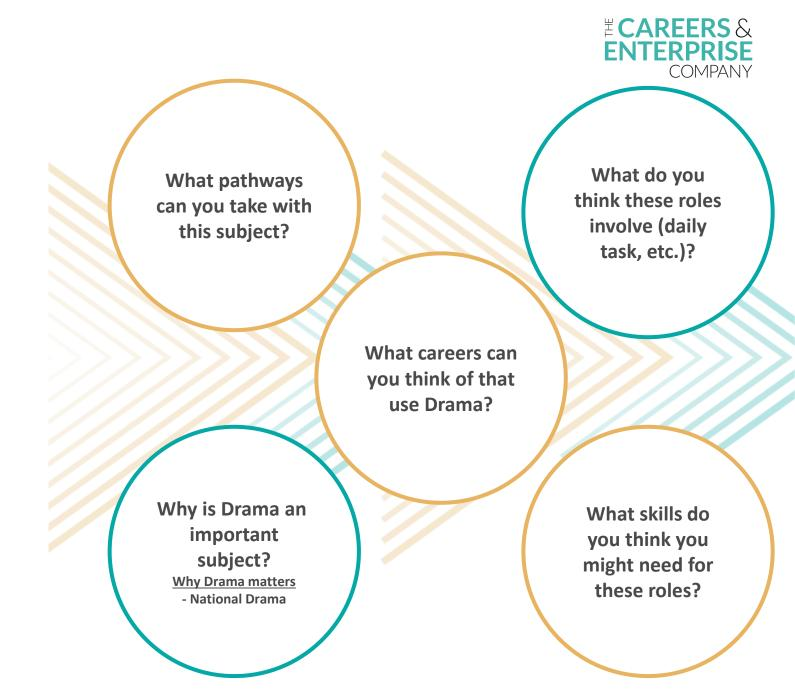
Highlighting the relevance of Drama to future careers and opportunities



# **Why Drama matters**

Have you ever considered where studying Drama can take you?

Today, we'll be exploring some of the career opportunities that are available to you, as well as the various pathways you can take to get there.





# Explore a career as a...

Here are some example roles and careers linked to

**Drama** 





# Explore a career as a...

Here are some example roles and careers linked to

**Drama** 







# Discover more about the role

Explore careers using <u>National Careers Service</u> and find out about what jobs involve and how they are right for you

### **Includes:**

- Average salary
- Typical hours
- Work patterns
- Pathways/How to become
- Essential Skills
- Daily tasks
- Career path and progression
- Current opportunities

#### **Research Ideas:**

**Entertainer** 

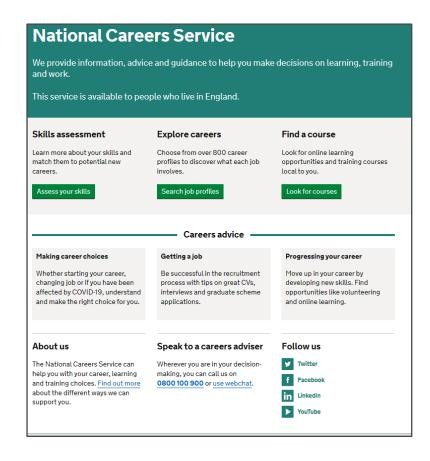
Drama Facilitator/Therapist

**Lighting Technician** 

**Actor** 

Production/Stage Manager

**Production Assistant** 









# Why not teach Drama?

Start in the classroom, where you go from there is up to you. Bring your passion for your subject, keep learning, and pass your knowledge onto others

- No two days are the same and neither are the pupils
- Once qualified you can teach throughout your life
- You could teach abroad

- Progress your career into leadership and management
- Bring your outside interests into the classroom and your subject

## **Explore teaching**

Daniel's Story

Jem's Story

Shaniqua's Story

## The right skills to teach?

Work well in a team?

Love to keep learning?

Love to nurture imagination?

What makes a great teacher?





## GCSE

While there are different routes you can take to be a teacher there are a few essential things that you will need:
 A minimum GCSE Grade 4 or above in English and maths (plus science if you want to teach primary)
 A degree or equivalent qualification

#### A level

A levels are 2 years of study

#### T Levels are nationally recognised,

technical qualifications for 16–19-yearolds. Designed by leading employers, one T Level is equivalent in size to 3 A levels

T Level

#### Vocational/Technical Qualification

These include BTEC, Applied General Qualifications (AGQ) and Vocational Technical Qualifications (VTQ) – all at Level 3

## **Apprenticeship**

Apprenticeships are jobs which combine practical work and study. Intermediate is Level 2, Advanced is Level 3

## Degree

#### Complete a degree course

It is possible to get QTS as part of an undergraduate degree, for example:

- Bachelor of Arts (BA) with QTS
- Bachelor of Education (BEd) with QTS
- Bachelor of Science (BSc) with QTS

## Level 4/5 qualifications

Complete a L4/5 course and top up to a degree – L4/5 includes Certificate of HE, Diploma of HE, Higher Technical Qualification (HTQ), HNC, HND and Foundation degrees

Top up to a degree (Level 6) in a year of full-time study

## Higher apprenticeships

Higher level apprenticeship (foundation degree / Level 5)

## Degree apprenticeships

Degree apprenticeship (Level 6-7). There is a Level 6 Teaching apprenticeship programme

Initial Teacher Training (ITT) with qualified teacher status (QTS)

Teacher



# Why not teach activity?





- Pick a topic in Drama you think you would like to try and teach
- Agree your choice of topic with your teacher and the length of session (and with which group)
   (It may be the perfect opportunity to try this with a younger class lower down the school, or as a transition activity for Y6)
- Plan a short activity to cover the topic in a way you feel will be engaging and memorable for your peers as part of a lesson starter, main activity or plenary

#### **Consider:**

- What are you trying to achieve (teach)? Be clear what information you intend to impart
- How will you make it fun? How will you make it 'stick'? How long will this take?
- What type of activity will you plan for? (written/practical)
- How will you know others have learned it?
- How will you make sure everyone is stretched and challenged?
- What will the end-product be?

Once you have checked it with your teacher, try the lesson with a small group (as agreed by your teacher) Try and get feedback during and after the session from those in the lessons and from the teacher

#### After, consider:

- What you enjoyed about the experience
- Whether this is something, with training, you would enjoy
- How you felt when others learned from you







# Non-obvious jobs using Drama: Ever thought about..?

- How to become a Lighting Director: Cate's story
- How to become a Radio Producer: Phillip's story
- How to become a Recruitment Consultant: Emily's story



https://www.bbc.co.uk/bit esize/articles/zhst2sg

- Careers ideas and Theatre Studies
- information Drama and

## **Everyone Can Be Creative**

- Advertising Copywriter | Explore careers | National Careers Service
- Audio-Visual Technician | Explore careers | National Careers Service
- Entertainer | Explore careers | National Careers Service



https://nationalcareers.ser vice.gov.uk/explore-careers





# MYPATH Job of the week (Drama)













# Drama careers in a changing world: How can I future-proof my career pathway?

The world will be changing drastically in the next few years to cope with the impacts of climate change and nature loss, and the need to lower greenhouse gas emissions and unsustainable practices. How might this steer your choice of career path using your Drama skills?

## **Sustainability**

means meeting our own needs without compromising the ability of future generations to meet their own needs.

(UN definition)















# Drama careers in a changing world













# **Every career** can be sustainable

- 1. Use your skills and passion for sustainability to help businesses adapt
- 2. Work for a company with sustainable values3. Innovate for a sustainable future









6|

Discover here how the technical jobs related to Drama keep industries moving and the real difference technicians make in our lives.








Technicians
We make the
difference







# 7 Drama Pathways









# 7 Combine Study and Work

# **Apprenticeships**

- Events Assistant
- Puppet Master
- Cultural Learning officer
- Visual Effects Artist
- Acoustics Technician

- Camera Prep Technician
- Props Technician
- Live Event Rigger
- Costume Performance Technician
- Creative Venue Technician
- Broadcast Production Assistant

## T Levels

T Levels | National Careers Service

T Levels | Education and Childcare

T Levels | Media, Broadcast and production

# **VTQs**

Vocational Technical Qualifications (VTQs) | National Careers Service

- Performing Arts
- Production Arts
- Performing Arts Practice Film Studies
- Drama

- Creative Arts Production
- Drama and Music
- Theatre & media Make Up Digital Film & TV
- Creative Arts Therapies
- Applied Theatre and Community Drama
  - Production











# **Study Pathways**

# **HTQs (Higher Technical Qualifications)**

Higher technical qualifications (HTQs) | National Careers Service

#### You might find courses in:

- Creative Media (Film and Television)
- Performing Arts (Media, Hair and make Up)
- Performing Arts (Dance Pathway)
- Performing Arts (Acting pathway)
- Theatre Arts



## A levels

A levels | National Careers Service

#### You might find courses in:

- Drama and Theatre
- Dance
- Film Studies
- Media Studies
- Dance
- Music

# **Higher education**

<u>Higher education | National Careers Service</u> <u>You can explore undergraduate courses in Drama</u>

#### You might find courses in:

- Live Events Production
- Acting
- Acting for Screen
- Performing Arts
- Performing Arts (Stage and Screen)
- Acting and Performance

- Creative Arts Therapies Studies
- Drama Foundation Musical Theatre
- Drama Foundation (Classical & Contemporary Acting)
- Screenwriting
- Practical Film Making









# **Work Pathways**

# Supported internships with an education, health and care plan

Supported internships | National Careers Service

#### Watch Saul's story

## You might read about:

- Access to Work Funding (if you have a disability or health condition)
- Preparing for Adulthood
- Talking Futures (A parents' toolkit for career conversations)

# **School leaver schemes**

School leaver schemes | National Careers Service

### You might read about:

- How to fill in an application form
- How to write a CV
- Interview help
- Progressing your career (Careers Advice from NCS)







# 7 University League Tables

See at a glance the university ranking for Drama, Dance and Cinematics

https://www.thecompleteuniversityguide.co.uk/league-tables/rankings/drama-dance-and-cinematics

#### Filter by:

- Overall score
- Entry standards
- Student satisfaction
- Research quality
- Research intensity
- Graduate prospects











# **Discover Uni**

Have you ever considered if higher education is right for you?

## 1.Go to https://discoveruni.gov.uk/

### 2. Search for a course or subject

(You should get a page of search results, you can filter these by university or college, whether you want to study full or part time or perhaps you want to see that courses are near you)

Once you have had a look at a few different courses and subjects now it is time to compare some side by side

- **3.** Check out this video which shows you how to use our comparison tool <a href="https://youtu.be/dBFzCQgTp81">https://youtu.be/dBFzCQgTp81</a> Pick 5 courses and add these as a saved course and then you can compare
- 4. Once you have your chosen five side by side, try to answer the following questions:
- a. What kinds of qualifications do students on the course have when they start the course?
- b. How many have a placement year?
- c. How many courses let you study abroad?
- d. Which has the highest student satisfaction rating? How do you know this?
- e. What kinds of job do graduates from this course go on to?
- f. Which course has the highest salary after three years? (higher/lower than national average)
- g. Choose your favourite course and explain why you chose this course over the others?







# **Discover Uni**

Have you ever considered if higher education is right for you?

## 1.Go to <a href="https://discoveruni.gov.uk/">https://discoveruni.gov.uk/</a>

#### 2. Search for a course or subject

(You should get a page of search results, you can filter these by university or college, whether you want to study full or part time or perhaps you want to see that courses are near you)

Once you have had a look at a few different courses and subjects now it is time to compare some side by side

- **3.** Check out this video which shows you how to use our comparison tool <a href="https://youtu.be/dBFzCQgTp81">https://youtu.be/dBFzCQgTp81</a> Pick 5 courses and add these as a saved course and then you can compare
- 4. Once you have your chosen five side by side, try to answer the following questions:

Is the data I am looking at for a course or a subject?

- a. What year, or years, does the data relate to?
- b. How many students or graduates is this data based on?
- c. Does the data represent all the students on the course or subject area?
- d. Does the data include people like me?
- e. What factors might impact the data?





1|

In 10 years time...

Job in 10 years time (related to Drama):

What GCSEs helped you get this job:

What KS5 Pathways choice did you make and what did you study:

Apprenticeship

T level

A Level

other L3 equivalent

Post 18 pathways choices did you make: explain:

Study & Work

Study

Work

Essential skills used in the job:

**Progression route:** 

My Learning
My Future

Local college options:



7	$((\circ))$
4	

My local options...

Subject choser	(related	to Drama):	
----------------	----------	------------	--

Local apprenticeships options:	Other options:

The pros and cons of these options for me:

**Pros:** Cons:

Consider how these will apply and explain:
Cost
Travel
Convenience
Aspirations
Personal circumstances
Other

Final choice – justify:

**Next steps:** 







# Prepare a 3 - 5 minute talk to share with a small group on any role that interests you related to Drama



What's the role



Where do you need to go to carry out the role



Where has the interest come from



What's the chances of getting this role



What do you need to do to become one



Who do you look up to in this role



Where can you go to study and what level of study



What might a typical day look like





My career path....



















**Skills Builder** 

**Short Lesson** 

**Short Lesson** 

Speaking Step 6-8

Listening Step 6-8









**Skills Builder** 

**Short Lesson** 

**Short Lesson** 

**Listening Step** 

10-12

**Resource Post 16** 



**Drama** 

# **Essential Skills**

Here are three key skills needed for a career that uses







The oral

transmission of

The receiving,

retaining and

processing

information or ideas



The use of imagination and the generation of new ideas

of information or ideas

Watch here

**Short Lesson** Creativity Step 6-8

**Short Lesson** Creativity Step 8-10


**Short Lesson Creativity Step** 10-12

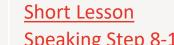
Watch

Watch

here

here





Skills Builder











My area (s) of Development







	Speaking	Tick which apply
Step 6	I speak effectively by using appropriate tone, expression and gesture	
Step 7	I speak engagingly by using facts and examples to support my points	
Step 8	I speak engagingly by using visual aids to support my points	
Step 9	Step 9 I speak engagingly by using tone, expression and gesture to engage listeners	
Step 10	I speak adaptively by changing my language, tone and expression depending on the response of listeners	
Step 11	I speak adaptively by planning for different possible responses of listeners	
Step 12	I speak adaptively by changing my content depending on the response of listeners	

My Strength (s)











	Listening	Tick which apply
Step 6	I show I am listening by how I use eye contact and body language	
Step 7	I show I am listening by using open questions to deepen my understanding	
Step 8	I show I am listening by summarising and rephrasing what I have heard	
Step 9	I am aware of how a speaker is influencing me through their tone	
Step 10	I am aware of how a speaker is influencing me through their language	
Step 11	I listen critically and compare different perspectives	
Step 12	I listen critically and think about where differences in perspectives come from	

My Strength (s)	

My area (s) o	of Developm	ent	











	Creativity	Tick which apply
Step 6	I use creativity in the context of work	
Step 7	I use creativity in the context of my wider life	
Step 8	I develop ideas by using mind mapping	
Step 9	I develop ideas by asking myself questions	
Step 10	I develop ideas by considering different perspectives	
Step 11	I innovate effectively when working in a group	
Step 12	I innovate effectively by seeking out varied experiences and stimuli	

My Strength (s)

My area (s) of Development				



