



Where can studying Chemistry take you?

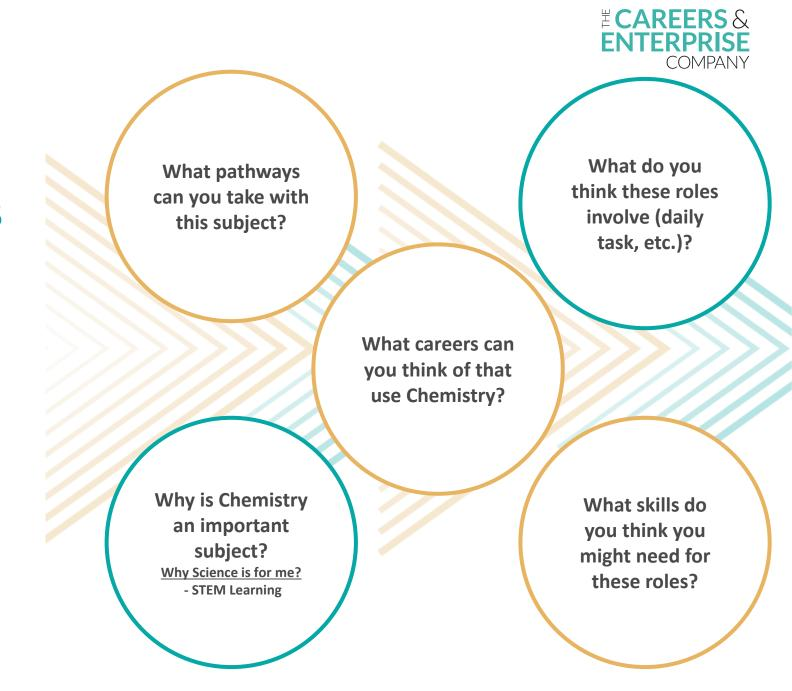
Highlighting the relevance of Chemistry to future careers and opportunities



Why Chemistry matters

Have you ever considered where studying Chemistry can take you?

Today, we'll be exploring some of the career opportunities that are available to you, as well as the various pathways you can take to get there.

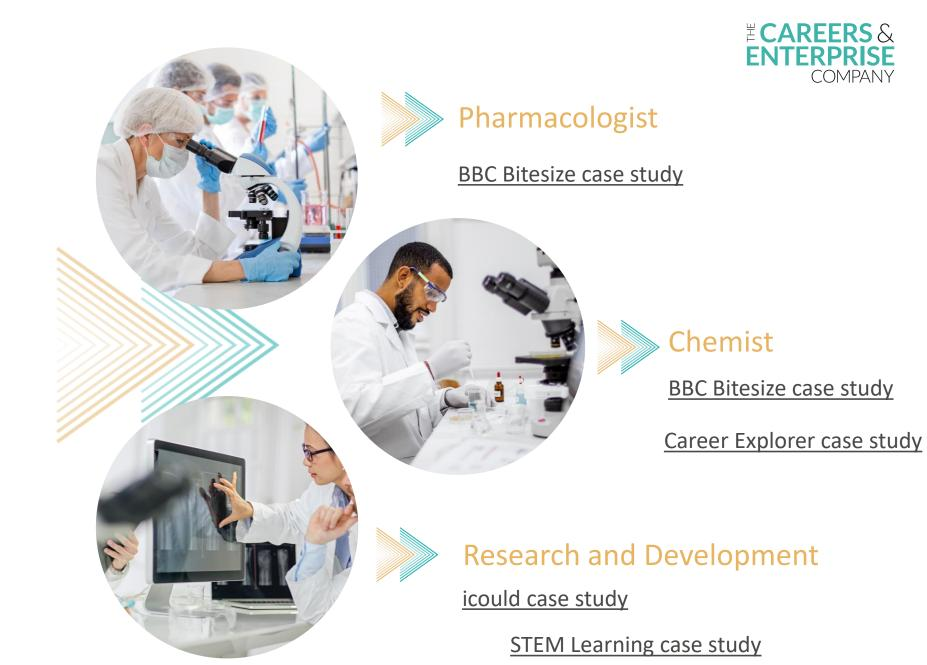




Explore a career as a...

Here are some example roles and careers linked to

Chemistry

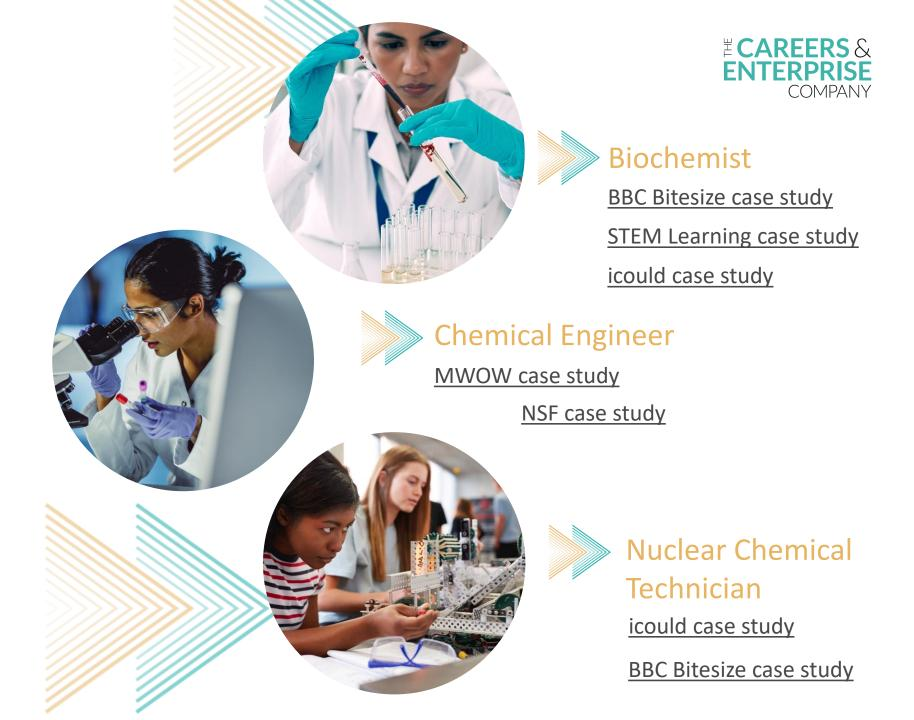




Explore a career as a...

Here are some example roles and careers linked to

Chemistry







Discover more about the role

Explore careers using <u>National Careers Service</u> and find out about what jobs involve and how they are right for you

Includes:

- Average salary
- Typical hours
- Work patterns
- Pathways/How to become
- Essential Skills
- Daily tasks
- Career path and progression
- Current opportunities

Research Ideas:

<u>Pharmacologist</u>

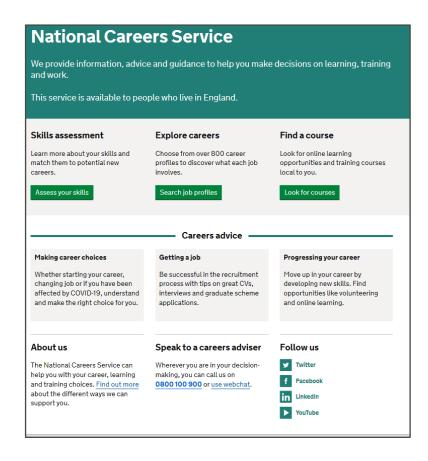
Chemist

Research and Development

Biochemist

Chemical Engineer

Nuclear Technician









Why not teach Chemistry?

Start in the classroom, where you go from there is up to you. Bring your passion for your subject, keep learning, and pass your knowledge onto others

- No two days are the same and neither are the pupils
- Once qualified you can teach throughout your life
- You could teach abroad

- Progress your career into leadership and management
- Bring your outside interests into the classroom and your subject

Why is STEM important?

- It boosts essential skills such as problem solving and curiosity
- It helps you see and understand the wider world around you
- It helps young people become future entrepreneurs

Explore teaching

The right skills to teach?

Vjendra's Story

Every Lesson Shapes a Life Love to keep learning?

Work well in a team?

What makes a great teacher?







GCSE

While there are different routes you can take to be a teacher there are a few essential things that you will need:
 A minimum GCSE Grade 4 or above in English and maths (plus science if you want to teach primary)
 A degree or equivalent qualification

A level

A levels are 2 years of study

Degree

Complete a degree course

It is possible to get QTS as part of an undergraduate degree, for example:

- Bachelor of Arts (BA) with QTS
- Bachelor of Education (BEd) with QTS
- Bachelor of Science (BSc) with QTS

T Level

T Levels are nationally recognised, technical qualifications for 16–19-yearolds. Designed by leading employers, one T Level is equivalent in size to 3 A levels

Vocational/Technical Qualification

These include BTEC, Applied General

Qualifications (AGQ) and Vocational Technical Qualifications (VTQ) – all at

Complete a L4/5 course and top up to a degree – L4/5 includes Certificate of HE, Diploma of HE, Higher Technical Qualification (HTQ), HNC, HND and Foundation degrees

Level 4/5 qualifications

Top up to a degree (Level 6) in a year of full-time study

Apprenticeship

Apprenticeships are jobs which combine practical work and study. Intermediate is Level 2, Advanced is Level 3

Higher apprenticeships

Higher level apprenticeship (foundation degree / Level 5)

Degree apprenticeships

Degree apprenticeship (Level 6-7). There is a Level 6 Teaching apprenticeship programme

Initial Teacher Training (ITT) with qualified teacher status (QTS)

Teacher



Why not teach activity?





- Pick a topic in Chemistry you think you would like to try and teach
- Agree your choice of topic with your teacher and the length of session (and with which group)
 (It may be the perfect opportunity to try this with a younger class lower down the school, or as a transition activity for Y6)
- Plan a short activity to cover the topic in a way you feel will be engaging and memorable for your peers as part of a lesson starter, main activity or plenary

Consider:

- What are you trying to achieve (teach)? Be clear what information you intend to impart
- How will you make it fun? How will you make it 'stick'? How long will this take?
- What type of activity will you plan for? (written/practical)
- How will you know others have learned it?
- How will you make sure everyone is stretched and challenged?
- What will the end-product be?

Once you have checked it with your teacher, try the lesson with a small group (as agreed by your teacher) Try and get feedback during and after the session from those in the lessons and from the teacher

After, consider:

- What you enjoyed about the experience
- Whether this is something, with training, you would enjoy
- How you felt when others learned from you







Non-obvious jobs using Chemistry: Ever thought about..?

How to become an Air Ambulance

Careers ideas and information - Science

Doctor: Matt's story

Agronomist | Explore careers | **National Careers Service**

How to become a Vet: Lucy's story

Fingerprint Officer | Explore careers **National Careers Service**

How to become a Professor: Saiful Islam's story

Technical Brewer | Explore careers | National Careers Service





https://www.bbc.co.uk/bit esize/articles/zhst2sg



https://nationalcareers.ser vice.gov.uk/explore-careers





MYPATH Job of the week (Chemistry)













MYPATH Science: Why bother?



Chemistry:

Atomic Structure Bonding Structure and the Properties of Matter

Quantitative Chemistry Chemistry of the Atmosphere

Organic Chemistry Energy Changes

<u>Chemical Changes</u> <u>Chemical Analysis</u>

<u>Resources</u> <u>The Periodic Table</u>

Please be aware MYPATH may add new videos so keep checking <u>here</u>





Chemistry careers in a changing world: How can I future-proof my career pathway?

The world will be changing drastically in the next few years to cope with the impacts of climate change and nature loss, and the need to lower greenhouse gas emissions and unsustainable practices. How might this steer your choice of career path using your Chemistry skills?

Sustainability

means meeting our own needs without compromising the ability of future generations to meet their own needs.

(UN definition)















Chemistry careers in a changing world



Water Quality Inspector



Engineer (Lush)



Consultant (Element Energy)







Founders 4Schools

Every career can be sustainable

- 1. Use your skills and passion for sustainability to help businesses adapt
- 2. Work for a company with sustainable values3. Innovate for a sustainable future



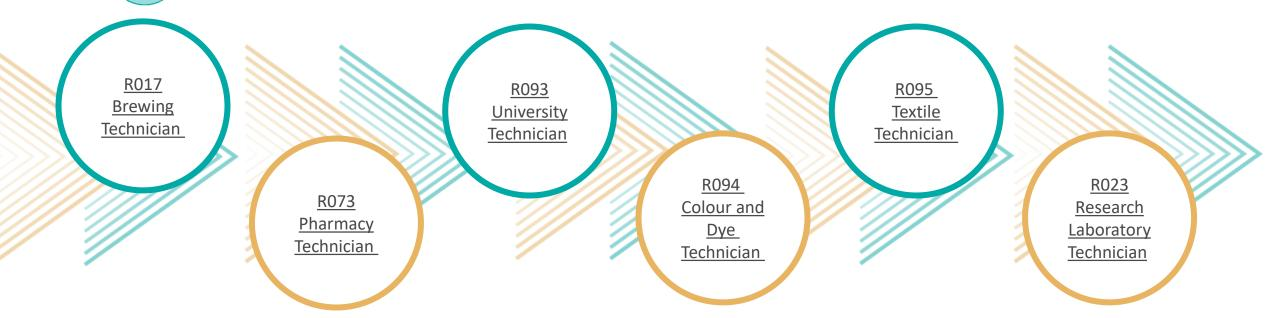


A spotlight on Technicians using Chemistry



6|

Discover here how the technical jobs related to Chemistry keep industries moving and the real difference technicians make in our lives.







Technicians
We make the
difference

Visit the Gallery here

Find further resources here



A spotlight on Technicians using Chemistry



6|



Discover here how the technical jobs related to Chemistry keep industries moving and the real difference technicians make in our lives.














7 | Chemistry Pathways









7 Combine Study and Work

Apprenticeships

- Metrology Technician
- Laboratory Scientist
- Food Industry Tech Professional
- Forensic Practitioner
- Pharmacologist Technician

- Ecologist
- Laboratory Analyst
- Biochemist
- Chemical Engineering

T Levels

T Levels | National Careers Service

T Levels | Education and Childcare

T Levels | Health

T Levels | Management and Administration

T Levels | Healthcare Science

T Levels | Engineering, Manufacturing, Processing and Control

T Levels | Agriculture, Land Management and Production

VTQs

Vocational Technical Qualifications (VTQs) | National Careers Service

- Applied Science
- Health and Social Care

Chemistry

NHS Careers











Study Pathways

HTQs (Higher Technical Qualifications)

<u>Higher technical qualifications (HTQs) | National Careers Service</u>

You might find courses in:

- Chemical Engineering
- Applied Chemistry
- Applied Sciences: Chemistry

A levels

A levels | National Careers Service

You might find courses in:

- Chemistry
- Applied Science

Higher education

<u>Higher education | National Careers Service</u> <u>You can explore undergraduate courses in Chemistry</u>

You might find courses in:

- Chemical Engineering
- Energy Engineering
- Medicinal/Physical Chemistry
- Environmental Chemistry
- Biochemistry

- Ecology
- Forensics
- Dentistry
- Chemical Process and Energy
- Chemistry with a second subject (management/Industrial placement)









Work Pathways

Supported internships with an education, health and care plan

Supported internships | National Careers Service

Watch Saul's story

You might read about:

- Access to Work Funding (if you have a disability or health condition)
- Preparing for Adulthood
- Talking Futures (A parents' toolkit for career conversations)

School leaver schemes

School leaver schemes | National Careers Service

You might read about:

- How to fill in an application form
- How to write a CV
- Interview help
- Progressing your career (Careers Advice from NCS)







7 University League Tables

See at a glance the university ranking for Chemistry

<u>Chemistry Rankings</u> (thecompleteuniversityguide.co.uk)

Filter by:

- Overall score
- Entry standards
- Student satisfaction
- Research quality
- Research intensity
- Graduate prospects











Discover Uni

Have you ever considered if higher education is right for you?

1.Go to https://discoveruni.gov.uk/

2. Search for a course or subject

(You should get a page of search results, you can filter these by university or college, whether you want to study full or part time or perhaps you want to see that courses are near you)

Once you have had a look at a few different courses and subjects now it is time to compare some side by side

- **3. Check out this video which shows you how to use our comparison tool** https://youtu.be/dBFzCQgTp81 Pick 5 courses and add these as a saved course and then you can compare
- 4. Once you have your chosen five side by side, try to answer the following questions:
- a. What kinds of qualifications do students on the course have when they start the course?
- b. How many have a placement year?
- c. How many courses let you study abroad?
- d. Which has the highest student satisfaction rating? How do you know this?
- e. What kinds of job do graduates from this course go on to?
- f. Which course has the highest salary after three years? (higher/lower than national average)
- g. Choose your favourite course and explain why you chose this course over the others?







Discover Uni

Have you ever considered if higher education is right for you?

1.Go to https://discoveruni.gov.uk/

2. Search for a course or subject

(You should get a page of search results, you can filter these by university or college, whether you want to study full or part time or perhaps you want to see that courses are near you)

Once you have had a look at a few different courses and subjects now it is time to compare some side by side

3. Check out this video which shows you how to use our comparison tool https://youtu.be/dBFzCQgTp81 - Pick 5 courses and add these as a saved course and then you can compare

4. Once you have your chosen five side by side, try to answer the following questions:

- Is the data I am looking at for a course or a subject?
 - a. What year, or years, does the data relate to?
 - b. How many students or graduates is this data based on?
 - c. Does the data represent all the students on the course or subject area?
 - d. Does the data include people like me?
 - e. What factors might impact the data?





1|

In 10 years time...

Job in 10 years time (related to Chemistry):

What GCSEs helped you get this job:

What KS5 Pathways choice did you make and what did you study:

Apprenticeship

T level

A Level

other L3 equivalent

Post 18 pathways choices did you make: explain:

Study & Work

Study

Work

Essential skills used in the job:

Progression route:

My Learning
My Future

Local college options:

Other _



Other options:

7	$((\circ))$
4	

My local options...

Subject chosen	(related	to Chem	istry):
----------------	----------	---------	---------

Local apprenticeships options:	Lo	cal appr	enticesh	ips opti	ions:
--------------------------------	----	----------	----------	----------	-------

The pros and cons of these options for me:

Pros: Cons:

Consider how these will apply and explain:			
Cost			
Travel			
Convenience			
Aspirations			
Personal circumstances			

Final choice – justify:

Next steps:







Prepare a 3 - 5-minute talk to share with a small group on any role that interests you related to Chemistry





Where do you need to go to carry out the role





What's the chances of getting this role





Who do you look up to in this role



Where can you go to study and what level of study



What might a typical day look like





My career path....



















Video

Watch

Watch

here

here



Skills Builder

Resource KS3

Short Lesson

Short Lesson

Aiming High Step

ep 6-8

6-8

Staying Positive St





Skills Builder

Resource KS4

Short Lesson

Short Lesson

Step 8-10

10

Staying Positive





Skills Builder

Short Lesson

e Step 10-12

Short Lesson

Aiming High

Step 10-12

Staying Positiv

Resource Post 16

Essential Skills

Here are three key skills needed for a career that uses

Chemistry





	Th
SEE.	us
	str
	se
	go
HIGH	Th tar de to
OLL	Th







The ability to
use tactics and
strategies to overcome
setbacks and achieve
goals
The ability to set clear, tangible goals and
devise a robust route
to achieving them

angible goals and	
devise a robust route	
o achieving them	

The ability to find a
solution to a situation
or challenge



Short Lesson Problem Solving Step 6-8

Short Lesson Problem Solving Step 8-10

Aiming High Step 8-

Short Lesson Problem Solving Step 10-12











	Staying Positive	Tick which apply
Step 6	I keep trying when something goes wrong and encourage others to keep trying too	
Step 7	I look for opportunities in difficult situations	
Step 8	I look for opportunities in difficult situations, and share these with others	
Step 9	I look for opportunities in difficult situations, and adapt plans to use the opportunities	
Step 10	I look for opportunities in difficult situations, and create new plans to use the opportunities	
Step 11	I identify risks and gains in opportunities	
Step 12	I identify risks and gains in opportunities, and make plans to manage them	

My Strength (s)			

My area (s) of Development			







8| [



	Aiming High	Tick which apply
Step 6	I set goals informed by an understanding of what is needed	
Step 7	I set goals, ordering the prioritising tasks to achieve them	
Step 8	I set goals and secure the right resources to achieve them	
Step 9	I set goals and plan to involve others in the best way	
Step 10	I create plans that are informed by my skill set and that of others	
Step 11	I create plans that include clear targets to make progress tangible	
Step 12	I create plans that are informed by external views, including constructive criticism	

My Strength (s)

My area (s) of Development				







8|



	Problem Solving	Tick which apply
Step 6	I explore complex problems by identifying when there are no simple technical solutions	
Step 7	I explore complex problems by building my understanding through research	
Step 8	I explore complex problems by analysing the causes and effects	
Step 9	I create solutions for complex problems by generating a range of options	
Step 10	I create solutions for complex problems by evaluating the positive and negative effects of a range of options	
Step 11	I analyse complex problems by logical reasoning	
Step 12	I analyse complex problems by creating and testing hypotheses	

My Strength (s)

My area (s) of Development



