



Where can studying Art & Design take you?

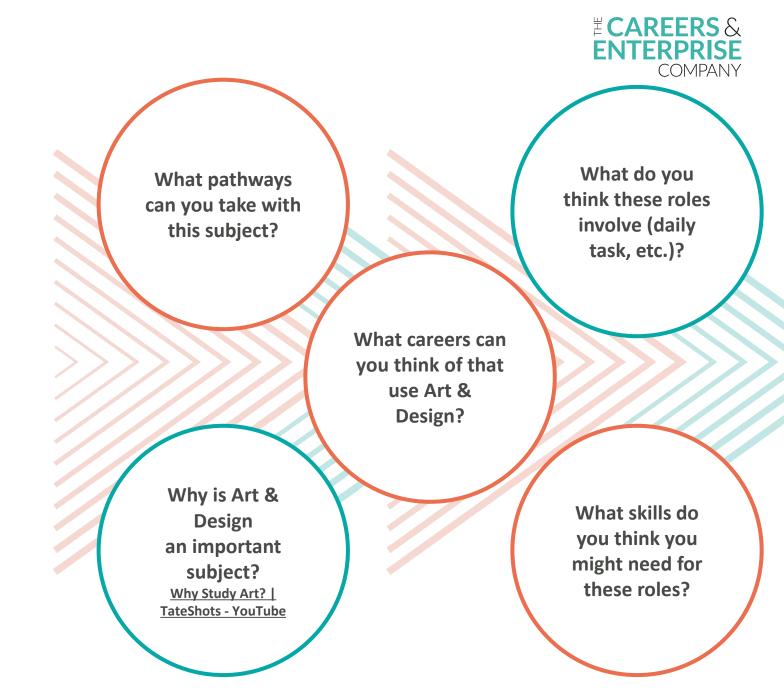
Highlighting the relevance of Art & design to future careers and opportunities



Why Art & Design matters

Have you ever considered where studying Art & Design can take you?

Today, we'll be exploring some of the career opportunities that are available to you, as well as the various pathways you can take to get there.





Explore a career as a...

Here are some example roles and careers linked to

Art & Design





Graphic Designer

BBC Bitesize Video

BBC Bitesize Profile





BBC Bitesize case study



Explore a career as a...

Here are some example roles and careers linked to

Art & Design







Discover more about the role

Explore careers using <u>National Careers Service</u> and find out about what jobs involve and how they are right for you

Includes:

- Average salary
- Typical hours
- Work patterns
- Pathways/How to become
- Essential Skills
- Daily tasks
- Career path and progression
- Current opportunities

Research Ideas:

Graphic Designer

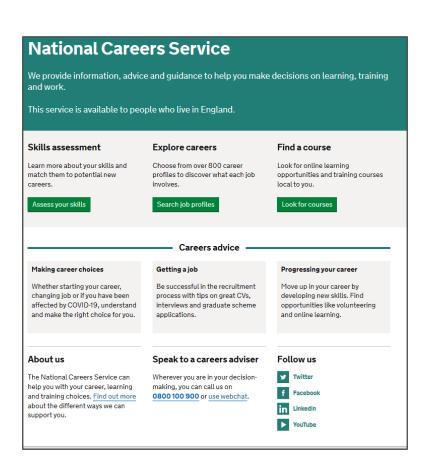
Digital Content Producer

Illustrator

Jewellery Designer

Art Director

Photographer









Why not teach Art & Design?

Start in the classroom, where you go from there is up to you. Bring your passion for your subject, keep learning, and pass your knowledge onto others

- No two days are the same and neither are the pupils
- Once qualified you can teach throughout your life
- You could teach abroad

- Progress your career into leadership and management
- Bring your outside interests into the classroom and your subject

Explore teaching

Daniel's Story

Jem's Story

Shaniqua's Story

The right skills to teach?

Work well in a team?

Love to nurture imagination?

Love to keep learning?

What makes a great teacher?







GCSE

While there are different routes you can take to be a teacher there are a few essential things that you will need:
 A minimum GCSE Grade 4 or above in English and maths (plus science if you want to teach primary)
 A degree or equivalent qualification

A level

A levels are 2 years of study

T Level

T Levels are nationally recognised, technical qualifications for 16–19-yearolds. Designed by leading employers, one T Level is equivalent in size to 3 A levels

Vocational/Technical Qualification

These include BTEC, Applied General Qualifications (AGQ) and Vocational Technical Qualifications (VTQ) – all at Level 3

Apprenticeship

Apprenticeships are jobs which combine practical work and study. Intermediate is Level 2, Advanced is Level 3

Degree

Complete a degree course

It is possible to get QTS as part of an undergraduate degree, for example:

- Bachelor of Arts (BA) with QTS
- Bachelor of Education (BEd) with QTS
- Bachelor of Science (BSc) with QTS

Level 4/5 qualifications

Complete a L4/5 course and top up to a degree – L4/5 includes Certificate of HE, Diploma of HE, Higher Technical Qualification (HTQ), HNC, HND and Foundation degrees

Top up to a degree (Level 6) in a year of full-time study

Higher apprenticeships

Higher level apprenticeship (foundation degree / Level 5)

Degree apprenticeships

Degree apprenticeship (Level 6-7). There is a Level 6 Teaching apprenticeship programme

Initial Teacher Training (ITT) with qualified teacher status (QTS)

Teacher



Why not teach activity?





- Pick a topic in Art and Design you think you would like to try and teach
- Agree your choice of topic with your teacher and the length of session (and with which group)

 (It may be the perfect opportunity to try this with a younger class lower down the school, or as a transition activity for Y6)
- Plan a short activity to cover the topic in a way you feel will be engaging and memorable for your peers as part of a lesson starter, main activity or plenary

Consider:

- What are you trying to achieve (teach)? Be clear what information you intend to impart
- How will you make it fun? How will you make it 'stick'? How long will this take?
- What type of activity will you plan for? (written/practical)
- How will you know others have learned it?
- How will you make sure everyone is stretched and challenged?
- What will the end-product be?

Once you have checked it with your teacher, try the lesson with a small group (as agreed by your teacher) Try and get feedback during and after the session from those in the lessons and from the teacher

After, consider:

- What you enjoyed about the experience
- Whether this is something, with training, you would enjoy
- How you felt when others learned from you







Non-obvious careers using Art & Design: Ever thought about..?

- How to become a junior copywriter:
 Gail's story BBC Bitesize
- How to become a prop maker: Miles' story BBC Bitesize
- How to become a founder of a makeup brand: Jessica's story BBC Bitesize

<u>Careers ideas and</u> information - Art and Design

Everyone Can Be Creative

- Landscape architect | Explore careers | National Careers Service
- Art therapist | Explore careers |
 National Careers Service
- | Florist | Explore careers | National Careers Service











MYPATH Job of the week (Art and Design)













Art & Design careers in a changing world: How can I future-proof my career pathway?

The world will be changing drastically in the next few years to cope with the impact of climate change and nature loss, and the need to lower greenhouse gas emissions and unsustainable practices. How might this steer your choice of career path using your Art & Design skills?

Sustainability

means meeting our own needs without compromising the ability of future generations to meet their own needs.

(UN definition)













Art & Design careers in a changing world



Design for Sustainability (Textiles)



Sustainable Artist



Environmental Film-maker







Founders 4 Schools

Every career can be sustainable

- Use your skills and passion for sustainability to help businesses adapt
- 2. Work for a company with sustainable values3. Innovate for a sustainable future





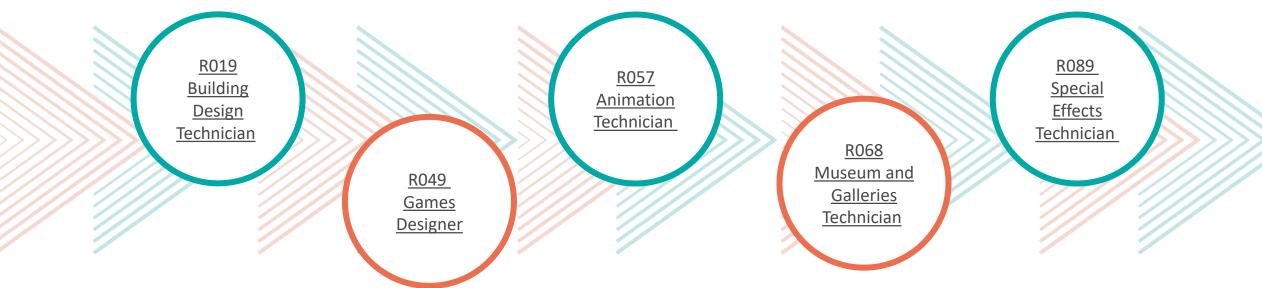
A spotlight on Technicians using Art and Design



6



Discover here how the technical jobs related to Art and Design keep industries moving and the real difference technicians make in our lives.







Technicians
We make the
difference



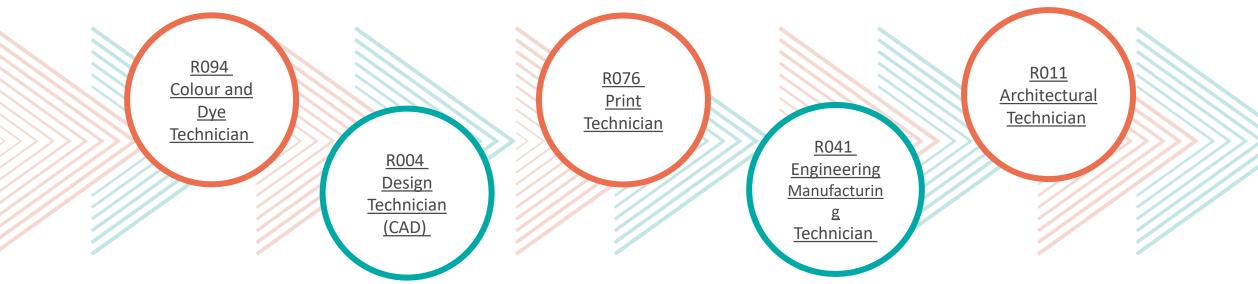
A spotlight on Technicians using Art and Design



6



Discover here how the technical jobs related to Art and Design keep industries moving and the real difference technicians make in our lives.








Technicians
We make the
difference







7 Art & Design Pathways









7 Combine Study and Work

Apprenticeships

- Florist
- Puppet Maker
- A Visual Effects Creator
- Furniture Designer
- Storyboards Artist

- Arts Therapist
- Curator
- Advertiser & Media Executive
- Photographic Assistant
- Junior Content Producer

T Levels

<u>T Levels | National Careers Service</u>

<u>Craft and Design | T Levels</u>

<u>Digital Production, Design and Development | T Levels</u>

<u>Design, Surveying and Planning for Construction | T Levels</u>

<u>Design and Development for Engineering and Manufacturing | T Levels</u>

VTQs

Vocational Technical Qualifications (VTQs) | National Careers Service

- Art and Design
- Creative Media
- Digital Media











HTQs (Higher Technical Qualifications)

Higher technical qualifications (HTQs) | National Careers Service

You might find courses in:

- Art and Design
- Arts Practice
- Photography
- Tattoo Illustration
- Art History and Visual Cultures
- Digital Technologies
- Fine Art
- Jewellery and Silversmithing
- Illustration, Drawing and Printmaking

A levels

A levels | National Careers Service

You might find courses in:

- Art and Design
- History of Art

You can select titles from:

- Art, Craft and Design
- Graphic Communication
- Three-dimensional Design

Higher education

<u>Higher education | National Careers Service</u> You can explore undergraduate courses in Art and Design

You might find courses in:

- Fine Art
- Graphic Design
- Creative Art Practitioner
- Specialist Hair and Media Make Up
- Animation

- Fine Art
- Textile Design
- Photography









Work Pathways

Supported internships with an education, health and care plan

<u>Supported internships | National Careers Service</u>

Watch Saul's story

You might read about:

- Access to Work Funding (if you have a disability or health condition)
- Preparing for Adulthood
- Talking Futures (A parents' toolkit for career conversations)

School leaver schemes

School leaver schemes | National Careers Service

You might read about:

- How to fill in an application form
- How to write a CV
- Interview help
- Progressing your career (Careers Advice from NCS)







7 University League Tables

See at a glance the university ranking for Art and Design

Art and Design Rankings (thecompleteuniversityguide.co.uk)

Filter by:

- Overall score
- Entry standards
- Student satisfaction
- Research quality
- Research intensity
- Graduate prospects







Discover Uni

Have you ever considered if higher education is right for you?

1.Go to https://discoveruni.gov.uk/





2. Search for a course or subject

(You should get a page of search results, you can filter these by university or college, whether you want to study full or part time or perhaps you want to see that courses are near you)

Once you have had a look at a few different courses and subjects now it is time to compare some side by side

- 3. Check out this video which shows you how to use our comparison tool https://youtu.be/dBFzCQgTp81 Pick 5 courses and add these as a saved course and then you can compare
- 4. Once you have your chosen five side by side, try to answer the following questions:
- a. What kinds of qualifications do students on the course have when they start the course?
- b. How many have a placement year?
- c. How many courses let you study abroad?
- d. Which has the highest student satisfaction rating? How do you know this?
- e. What kinds of job do graduates from this course go on to?
- f. Which course has the highest salary after three years? (higher/lower than national average)
- g. Choose your favourite course and explain why you chose this course over the others?







Discover Uni

Have you ever considered if higher education is right for you?

1.Go to https://discoveruni.gov.uk/

2. Search for a course or subject

(You should get a page of search results, you can filter these by university or college, whether you want to study full or part time or perhaps you want to see that courses are near you)

Once you have had a look at a few different courses and subjects now it is time to compare some side by side

- **3.** Check out this video which shows you how to use our comparison tool https://youtu.be/dBFzCQgTp81 Pick 5 courses and add these as a saved course and then you can compare
- 4. Once you have your chosen five side by side, try to answer the following questions:
- a. Is the data I am looking at for a course or a subject?
- b. What year, or years, does the data relate to?
- c. How many students or graduates is this data based on?
- d. Does the data represent all the students on the course or subject area?
- e. Does the data include people like me?
- f. What factors might impact the data?





1 | In 10 years time

Job in 10 years time (related to Art and Design):

What GCSEs helped you get this job:

What KS5 Pathways choice did you make and what did you study:

Apprenticeship

T level

A Level

other L3 equivalent

Post 18 pathways choices did you make: explain:

Study & Work

Study

Work

Essential skills used in the job:

Progression route:





Other options:

7	$((\circ))$
_	

My local option

Suk	oject c	hosen (ı	related	to Aı	rt and	Design) :
-----	---------	----------	---------	-------	--------	--------	------------

cal college options:	Local apprenticeships options:	
----------------------	--------------------------------	--

The pros and cons of these options for me:

Pros: Cons:

Consider how these will apply and explain:

Cost

Travel

Convenience

Aspirations

Personal circumstances _____ Other ____

Final choice – justify:

Next steps:







Prepare a 3 - 5 minute talk to share with a small group on any role that interests you related to Art and Design





Where do you need to go to carry out the role





What's the chances of getting this role





Who do you look up to in this role



Where can you go to study and what level of study




What might a typical day look like







My career path....













Here are three key skills needed for a career that uses Art & Design























		Video	Skills Builder Resource KS3	Skills Builder Resource KS4	Skills Builder Resource Post 16
	Working cooperatively with others to achieve a shared goal	Watch here	Short Lesson Staying positive Step 6-8	Short Lesson Staying Positive Step 8-10	Short Lesson Staying Positive Step 10-12
	The use of imagination and the generation of new ideas	<u>Watch</u> <u>here</u>	Short Lesson Creativity_ Step 6-8	Short Lesson Creativity_Step 8-10	Short Lesson Creativity Step 10-12
NG.	The ability to find a solution to a situation or challenge	Watch here	Short Lesson Problem Solving Step 6-8	Short Lesson Problem Solving Step 8-10	Short Lesson Problem Solving Step 10-12











	Staying Positive	I can do this
Step 6	I keep trying when something goes wrong and encourage others to keep trying too	
Step 7	I look for opportunities in difficult situations	
Step 8	I look for opportunities in difficult situations, and share these with others	
Step 9	I look for opportunities in difficult situations, and adapt plans to use the opportunities	
Step 10	I look for opportunities in difficult situations, and create new plans to use the opportunities	
Step 11	I identify risks and gains in opportunities	
Step 12	I identify risks and gains in opportunities, and make plans to manage them	

My Strength (s)

My	area	(s)	of	Deve	lopment











	Creativity	I can do this
Step 6	I use creativity in the context of work	
Step 7	I use creativity in the context of my wider life	
Step 8	I develop ideas by using mind mapping	
Step 9	I develop ideas by asking myself questions	
Step 10	I develop ideas by considering different perspectives	
Step 11	I innovate effectively when working in a group	
Step 12	I innovate effectively by seeking out varied experiences and stimuli	

My Strength (s)







8|



	Problem Solving	I can do this
Step 6	I explore complex problems by identifying when there are no simple technical solutions	
Step 7	I explore complex problems by building my understanding through research	
Step 8	I explore complex problems by analysing the causes and effects	
Step 9	I create solutions for complex problems by generating a range of options	
Step 10	I create solutions for complex problems by evaluating the positive and negative effects of a range of options	
Step 11	I analyse complex problems by logical reasoning	
Step 12	I analyse complex problems by creating and testing hypotheses	

My Strength (s)

My area (s) of Development



